

M & E ASSOCIATES OF MIAMI, INC.

A SUBSIDIARY OF VESTA PROPERTY SERVICES

BRICKELL 25, INC. A CONDOMINIUM ASSOCIATION

September 30, 2014 Financial

Management Use Only – Unaudited Financial

there for you

13055 SW 42nd St., Ste 203 Miami, Fl 33175 P 305.552.7855 F 305.552.7840 <u>VestaForYou.com</u>



Brickell 25, Inc. A Condominium Association

The following financial information is for Management Purpose Only in order to assist the association in financial planning. The attached financials have not been Audited, Reviewed and/or Compiled at this time by an independent CPA.

FINANCIALS

Operating Account(s) \$24,617.83 Reserve Account(s) \$722.42 Your Association is able to pay the monthly expenses. There are no reserves being funded but the reserves allocated on the balance sheet and what is actually in the reserve bank account is correct. You have **\$0.00** as open payables and **\$505.00** of accrued expenses and the checks were not cut during this financial period, but were

cut during the following month.

DELINQUENCY/ACCOUNTS RECEIVABLE STATUS:

Accounts Receivable \$2,809.84

Foreclosure(s) \$0.00 and/or Bad Debt

Your Association delinquency is less than <u>1%</u> of your total Annual Income. The Association has

- **<u>0</u>** units in bank foreclosure,
- **<u>0</u>** units in association foreclosure,
- <u>**0**</u> units in bankruptcy,
- <u>**0**</u> units in lien,

<u>0</u> units in a payment plan with association,

<u>0</u> units which received a 30-Day association demand letter, and

<u>0</u> units which received a 30-Day attorney demand letter.

All other units are either paid in full or received a friendly letter. At this time Management is not recommending anything further.

MAINTENANCE FEE(S) RECEIVED FROM ATTORNEY:

The following check(s) were received from the Associations attorney for full payment, sale, payment agreement, or mortgage collections.

<u>Check # Check Date Amount of Check Home/Unit Account #</u> None at this time

ESTOPPEL(S) PREPARED:

The information below, if any, was requested from title companies, attorneys, Mortgage Companies in order to pay the full amount of the outstanding balance.

there for you



If the account is at the attorney's office, management forwarded the matter to the attorney since the attorney's finds must be calculated into the total due and the association's attorney prepares the estoppels certification.

<u>Home/Unit Account #</u> None at this time. Outstanding Balance, if any

ASSOCIATION ATTORNEY COLLECTION REPORT:

Attached you will find the collection report prepared by your association's attorney. This report is the status in which the collection accounts are at, at the time management requested it, unless, the association's attorney has not updated to real time as requested by management. These reports are available in the attorney's website, but you must be a board of directors to have access. If you have any questions regarding the explanation on this report, please send an email to Julie Gonzalez, Staff Accountant at julie.gonzalez@vestaforyou.com.

In addition to the attorney's report, we have attached a delinquency (DLQ) report as of the date of your meeting and/or report production. Please note that the DLQ attached with the financial package is as of the end of the monthly financial.

AUTHORIZATION TO PROCEED (ATP):

Home/Unit Account #Date MailedNone at this time

Total Amount Outstanding

If you have any questions regarding your association financial matters that have not been addressed in this report, please contact Julie Gonzalez, Staff Accountant at <u>julie.gonzalez@vestaforyou.com</u>. Whenever possible, please address your financial questions with your Property Manager first at the meeting.

NOTICES:

FDIC Insured Institutions coverage is \$250,000.00 per account. This regulation is effective as of January 1, 2013. Any bank account that has over \$250,000.00 is subject to a lack of coverage.

Financial information is for members of this association only and should not be distributed to non-members without prior association consent. The information provided in the financial statement is believed to be accurate as of the date on this report. Any association member/homeowner receiving this information shall use this information for personal use only and should comply with all State and Federal Laws governing community associations.

there for you

Balance Sheet As of 09/30/14

			ASSETS		
CURRENT	ASSETS				
10100	Operating-BB&T	\$	24,617.83		
11000	Accounts Receivable		2,809.84		
12000	Prepaid Insurance		46,144.14		
12140	Prepaid Expenses		804.61		
	Subtotal Current Assets			\$	74,376.42
RESERVE	ASSETS				
12500	Reserve-BB&T	\$	722.42		
	Subtotal Deferred Assets			\$	722.42
OTHER AS	SETS				
14100	Capital Improvement	\$	22,490.28		
14500	Accumulated Depreciation		(19,046.82)		
	Subtotal Other Assets			\$	3,443.46
	TOTAL ASSETS			\$	78,542.30
					========
		LIAB	ILITIES & EQ	UITY	
	LIABILITIES	•			
31050	Accrued Expenses	\$	505.00		
31050 33000	Accrued Expenses Notes Payable Insurance	\$	35,414.30		
31050	Accrued Expenses	\$			
31050 33000	Accrued Expenses Notes Payable Insurance	\$	35,414.30	\$	44,646.97
31050 33000	Accrued Expenses Notes Payable Insurance Prepaid Assessment	\$	35,414.30	\$	44,646.97
31050 33000	Accrued Expenses Notes Payable Insurance Prepaid Assessment Subtotal Current Liabilities	\$	35,414.30	\$	44,646.97
31050 33000 36000	Accrued Expenses Notes Payable Insurance Prepaid Assessment Subtotal Current Liabilities	\$	35,414.30	\$	44,646.97
31050 33000 36000 RESERVES	Accrued Expenses Notes Payable Insurance Prepaid Assessment Subtotal Current Liabilities		35,414.30 8,727.67	\$	44,646.97
31050 33000 36000 RESERVES 42000	Accrued Expenses Notes Payable Insurance Prepaid Assessment Subtotal Current Liabilities Reserve-Roof Replacement Reserve-Interest		35,414.30 8,727.67 721.68		
31050 33000 36000 RESERVES 42000	Accrued Expenses Notes Payable Insurance Prepaid Assessment Subtotal Current Liabilities Reserve-Roof Replacement		35,414.30 8,727.67 721.68	\$	44,646.97
31050 33000 36000 RESERVES 42000	Accrued Expenses Notes Payable Insurance Prepaid Assessment Subtotal Current Liabilities Reserve-Roof Replacement Reserve-Interest		35,414.30 8,727.67 721.68		
31050 33000 36000 RESERVES 42000 46000	Accrued Expenses Notes Payable Insurance Prepaid Assessment Subtotal Current Liabilities Reserve-Roof Replacement Reserve-Interest		35,414.30 8,727.67 721.68		
31050 33000 36000 RESERVES 42000 46000	Accrued Expenses Notes Payable Insurance Prepaid Assessment Subtotal Current Liabilities Reserve-Roof Replacement Reserve-Interest Subtotal Reserves	\$	35,414.30 8,727.67 721.68 .74		
31050 33000 36000 RESERVES 42000 46000	Accrued Expenses Notes Payable Insurance Prepaid Assessment Subtotal Current Liabilities Reserve-Roof Replacement Reserve-Interest Subtotal Reserves Member's Equity Current Year Net Income/(Loss)	\$	35,414.30 8,727.67 721.68 .74 40,972.02	\$	722.42
31050 33000 36000 RESERVES 42000 46000	Accrued Expenses Notes Payable Insurance Prepaid Assessment Subtotal Current Liabilities Reserve-Roof Replacement Reserve-Interest Subtotal Reserves Member's Equity	\$	35,414.30 8,727.67 721.68 .74 40,972.02		
31050 33000 36000 RESERVES 42000 46000	Accrued Expenses Notes Payable Insurance Prepaid Assessment Subtotal Current Liabilities Reserve-Roof Replacement Reserve-Interest Subtotal Reserves Member's Equity Current Year Net Income/(Loss)	\$	35,414.30 8,727.67 721.68 .74 40,972.02	\$	722.42

Run Date: 10/02/14 Run Time: 05:50 PM

Brickell 25, A Condo Assoc. Income/Expense Statement

Income/Expense Statement Period: 09/01/14 to 09/30/14

			Current Perio			Year-To-D		Yearly
Account	Description	Actual	Budget	Variance	Actual	Budget	Variance	Budget
INCOME								
60100	Maintenance Fee	20,635.00	21,054.50	(419.50)	185,715.00	189,490.50	(3,775.50)	252,654.00
	Subtotal Income	20,635.00	21,054.50	(419.50)	185,715.00	189,490.50	(3,775.50)	252,654.00
Other Inco	me							
60500	Late Fees Income	50.00	15.00	35.00	100.00	135.00	(35.00)	180.00
60600	Interest Income	1.14	.00	1.14	12.27	.00	12.27	.00
60900	Screenings Income	80.00	40.00	40.00	140.00	360.00	(220.00)	480.00
61900	Delinquent Action Admin Charg	30.00	.00	30.00	76.87	.00	76.87	.00
67000	Miscellaneous Income	.00	.00	.00	105.00	.00	105.00	.00
67010	Gate Cards Income	60.00	30.00	30.00	260.00	270.00	(10.00)	360.00
67020	Taxation	.00	(40.00)	40.00	.00	(360.00)	360.00	(480.00)
67030	Keys Income	.00	10.00	(10.00)	.00	90.00	(90.00)	120.00
67040	Laundry/Tokens Income	507.46	400.00	107.46	5,254.90	3,600.00	1,654.90	4,800.00
	Subtotal Other Income	728.60	455.00	273.60	5,949.04	4,095.00	1,854.04	5,460.00
	TOTAL INCOME	21,363.60	21,509.50	(145.90)	191,664.04	193,585.50	(1,921.46)	258,114.00
EXPENSE	S							
Administra	tive							
70110	Management Fee	948.00	948.17	.17	8,532.00	8,533.53	1.53	11,378.00
70130	Legal & Professional	.00	30.00	30.00				
70140				30.00	675.76	270.00	(405.76)	360.00
70145	Insurance General Liability	282.90	300.00	17.10	675.76 2,582.68	270.00 2,700.00	(405.76) 117.32	
10145	Insurance General Liability Insurance Property	282.90 556.68						360.00
70145			300.00	17.10	2,582.68	2,700.00	117.32	360.00 3,600.00
	Insurance Property	556.68	300.00 681.00	17.10 124.32	2,582.68 4,969.63	2,700.00 6,129.00	117.32 1,159.37	360.00 3,600.00 8,172.00
70150	Insurance Property Insurance Umbrella	556.68 133.19	300.00 681.00 150.00	17.10 124.32 16.81	2,582.68 4,969.63 1,243.06	2,700.00 6,129.00 1,350.00	117.32 1,159.37 106.94	360.00 3,600.00 8,172.00 1,800.00
70150 70155	Insurance Property Insurance Umbrella Insurance Finance/Taxes	556.68 133.19 107.11	300.00 681.00 150.00 105.00	17.10 124.32 16.81 (2.11)	2,582.68 4,969.63 1,243.06 979.63	2,700.00 6,129.00 1,350.00 945.00	117.32 1,159.37 106.94 (34.63)	360.00 3,600.00 8,172.00 1,800.00 1,260.00
70150 70155 70160	Insurance Property Insurance Umbrella Insurance Finance/Taxes Insurance Windstorm	556.68 133.19 107.11 3,224.22	300.00 681.00 150.00 105.00 3,500.00	17.10 124.32 16.81 (2.11) 275.78	2,582.68 4,969.63 1,243.06 979.63 26,000.93	2,700.00 6,129.00 1,350.00 945.00 31,500.00	117.32 1,159.37 106.94 (34.63) 5,499.07	360.00 3,600.00 8,172.00 1,800.00 1,260.00 42,000.00
70150 70155 70160 70165	Insurance Property Insurance Umbrella Insurance Finance/Taxes Insurance Windstorm Insurance Flood	556.68 133.19 107.11 3,224.22 1,893.29	300.00 681.00 150.00 105.00 3,500.00 2,000.00	17.10 124.32 16.81 (2.11) 275.78 106.71	2,582.68 4,969.63 1,243.06 979.63 26,000.93 17,320.59	2,700.00 6,129.00 1,350.00 945.00 31,500.00 18,000.00	117.32 1,159.37 106.94 (34.63) 5,499.07 679.41	360.00 3,600.00 8,172.00 1,800.00 1,260.00 42,000.00 24,000.00
70150 70155 70160 70165 70170	Insurance Property Insurance Umbrella Insurance Finance/Taxes Insurance Windstorm Insurance Flood Insurance Workers Compensatio	556.68 133.19 107.11 3,224.22 1,893.29 169.07	300.00 681.00 150.00 105.00 3,500.00 2,000.00 176.00	17.10 124.32 16.81 (2.11) 275.78 106.71 6.93	2,582.68 4,969.63 1,243.06 979.63 26,000.93 17,320.59 1,538.51	2,700.00 6,129.00 1,350.00 945.00 31,500.00 18,000.00 1,584.00	117.32 1,159.37 106.94 (34.63) 5,499.07 679.41 45.49	360.00 3,600.00 8,172.00 1,800.00 1,260.00 42,000.00 24,000.00 2,112.00
70150 70155 70160 70165 70170 70180	Insurance Property Insurance Umbrella Insurance Finance/Taxes Insurance Windstorm Insurance Flood Insurance Workers Compensatio Insurance D & O	556.68 133.19 107.11 3,224.22 1,893.29 169.07 60.20	300.00 681.00 150.00 3,500.00 2,000.00 176.00 137.50	17.10 124.32 16.81 (2.11) 275.78 106.71 6.93 77.30	2,582.68 4,969.63 1,243.06 979.63 26,000.93 17,320.59 1,538.51 828.65	2,700.00 6,129.00 1,350.00 945.00 31,500.00 18,000.00 1,584.00 1,237.50	117.32 1,159.37 106.94 (34.63) 5,499.07 679.41 45.49 408.85	360.00 3,600.00 8,172.00 1,800.00 1,260.00 42,000.00 24,000.00 2,112.00 1,650.00
70150 70155 70160 70165 70170 70180 70190	Insurance Property Insurance Umbrella Insurance Finance/Taxes Insurance Windstorm Insurance Flood Insurance Workers Compensatio Insurance D & O Insurance Fidelity	556.68 133.19 107.11 3,224.22 1,893.29 169.07 60.20 43.30	300.00 681.00 105.00 3,500.00 2,000.00 176.00 137.50 44.00	17.10 124.32 16.81 (2.11) 275.78 106.71 6.93 77.30 .70	2,582.68 4,969.63 1,243.06 979.63 26,000.93 17,320.59 1,538.51 828.65 404.08	2,700.00 6,129.00 1,350.00 945.00 31,500.00 18,000.00 1,584.00 1,237.50 396.00	117.32 1,159.37 106.94 (34.63) 5,499.07 679.41 45.49 408.85 (8.08)	360.00 3,600.00 8,172.00 1,800.00 1,260.00 42,000.00 24,000.00 2,112.00 1,650.00 528.00
70150 70155 70160 70165 70170 70180 70190 70195	Insurance Property Insurance Umbrella Insurance Finance/Taxes Insurance Windstorm Insurance Flood Insurance Workers Compensatio Insurance D & O Insurance Fidelity Insurance Glass	556.68 133.19 107.11 3,224.22 1,893.29 169.07 60.20 43.30 155.59	300.00 681.00 150.00 3,500.00 2,000.00 176.00 137.50 44.00 167.17	17.10 124.32 16.81 (2.11) 275.78 106.71 6.93 77.30 .70 11.58	2,582.68 4,969.63 1,243.06 979.63 26,000.93 17,320.59 1,538.51 828.65 404.08 1,458.09	2,700.00 6,129.00 1,350.00 945.00 31,500.00 18,000.00 1,584.00 1,237.50 396.00 1,504.53	117.32 1,159.37 106.94 (34.63) 5,499.07 679.41 45.49 408.85 (8.08) 46.44	360.00 3,600.00 8,172.00 1,800.00 1,260.00 42,000.00 24,000.00 2,112.00 1,650.00 528.00 2,006.00
70150 70155 70160 70165 70170 70180 70190 70195 70210	Insurance Property Insurance Umbrella Insurance Finance/Taxes Insurance Windstorm Insurance Flood Insurance Workers Compensatio Insurance D & O Insurance Fidelity Insurance Glass Depreciation Expense	556.68 133.19 107.11 3,224.22 1,893.29 169.07 60.20 43.30 155.59 125.98	300.00 681.00 105.00 3,500.00 2,000.00 176.00 137.50 44.00 167.17 .00	17.10 124.32 16.81 (2.11) 275.78 106.71 6.93 77.30 .70 11.58 (125.98)	2,582.68 4,969.63 1,243.06 979.63 26,000.93 17,320.59 1,538.51 828.65 404.08 1,458.09 1,133.82	2,700.00 6,129.00 1,350.00 945.00 31,500.00 18,000.00 1,584.00 1,237.50 396.00 1,504.53 .00	117.32 1,159.37 106.94 (34.63) 5,499.07 679.41 45.49 408.85 (8.08) 46.44 (1,133.82)	360.00 3,600.00 8,172.00 1,800.00 42,000.00 24,000.00 2,112.00 1,650.00 528.00 2,006.00 .00
70150 70155 70160 70165 70170 70180 70190 70195 70210 70240	Insurance Property Insurance Umbrella Insurance Finance/Taxes Insurance Windstorm Insurance Flood Insurance Workers Compensatio Insurance D & O Insurance D & O Insurance Fidelity Insurance Glass Depreciation Expense Dues & License	556.68 133.19 107.11 3,224.22 1,893.29 169.07 60.20 43.30 155.59 125.98 .00	300.00 681.00 105.00 3,500.00 2,000.00 176.00 137.50 44.00 167.17 .00 65.00	17.10 124.32 16.81 (2.11) 275.78 106.71 6.93 77.30 .70 11.58 (125.98) 65.00	2,582.68 4,969.63 1,243.06 979.63 26,000.93 17,320.59 1,538.51 828.65 404.08 1,458.09 1,133.82 630.00	2,700.00 6,129.00 1,350.00 945.00 31,500.00 18,000.00 1,584.00 1,237.50 396.00 1,504.53 .00 585.00	117.32 1,159.37 106.94 (34.63) 5,499.07 679.41 45.49 408.85 (8.08) 46.44 (1,133.82) (45.00)	360.00 3,600.00 8,172.00 1,800.00 42,000.00 24,000.00 2,112.00 1,650.00 528.00 2,006.00 .00 780.00
70150 70155 70160 70165 70170 70180 70190 70195 70210 70240 70270	Insurance Property Insurance Umbrella Insurance Finance/Taxes Insurance Windstorm Insurance Flood Insurance Workers Compensatio Insurance Workers Compensatio Insurance O & O Insurance Fidelity Insurance Glass Depreciation Expense Dues & License ADP Fees	556.68 133.19 107.11 3,224.22 1,893.29 169.07 60.20 43.30 155.59 125.98 .00 142.88	300.00 681.00 150.00 3,500.00 2,000.00 176.00 137.50 44.00 167.17 .00 65.00 138.00	17.10 124.32 16.81 (2.11) 275.78 106.71 6.93 77.30 .70 11.58 (125.98) 65.00 (4.88)	2,582.68 4,969.63 1,243.06 979.63 26,000.93 17,320.59 1,538.51 828.65 404.08 1,458.09 1,133.82 630.00 1,363.96	2,700.00 6,129.00 1,350.00 945.00 31,500.00 18,000.00 1,584.00 1,237.50 396.00 1,504.53 .00 585.00 1,242.00	117.32 1,159.37 106.94 (34.63) 5,499.07 679.41 45.49 408.85 (8.08) 46.44 (1,133.82) (45.00) (121.96)	360.00 3,600.00 8,172.00 1,800.00 42,000.00 24,000.00 2,112.00 1,650.00 528.00 2,006.00 .00 780.00 1,656.00
70150 70155 70160 70165 70170 70180 70190 70195 70210 70240 70270 70275	Insurance Property Insurance Umbrella Insurance Finance/Taxes Insurance Windstorm Insurance Workers Compensatio Insurance Workers Compensatio Insurance D & O Insurance Fidelity Insurance Glass Depreciation Expense Dues & License ADP Fees Taxes & Audit Fees	556.68 133.19 107.11 3,224.22 1,893.29 169.07 60.20 43.30 155.59 125.98 .00 142.88 .00	300.00 681.00 105.00 3,500.00 2,000.00 176.00 137.50 44.00 167.17 .00 65.00 138.00 350.00	17.10 124.32 16.81 (2.11) 275.78 106.71 6.93 77.30 .70 11.58 (125.98) 65.00 (4.88) 350.00	2,582.68 4,969.63 1,243.06 979.63 26,000.93 17,320.59 1,538.51 828.65 404.08 1,458.09 1,133.82 630.00 1,363.96 3,575.00	2,700.00 6,129.00 1,350.00 945.00 31,500.00 18,000.00 1,584.00 1,237.50 396.00 1,504.53 .00 585.00 1,242.00 3,150.00	117.32 1,159.37 106.94 (34.63) 5,499.07 679.41 45.49 408.85 (8.08) 46.44 (1,133.82) (45.00) (121.96) (425.00)	360.00 3,600.00 8,172.00 1,800.00 42,000.00 24,000.00 2,112.00 1,650.00 528.00 2,006.00 .00 780.00 1,656.00 4,200.00
70150 70155 70160 70165 70170 70180 70190 70195 70210 70240 70270 70275 70276	Insurance Property Insurance Umbrella Insurance Finance/Taxes Insurance Windstorm Insurance Flood Insurance Workers Compensatio Insurance D & O Insurance D & O Insurance Fidelity Insurance Glass Depreciation Expense Dues & License ADP Fees Taxes & Audit Fees ADP Payroll Taxes	556.68 133.19 107.11 3,224.22 1,893.29 169.07 60.20 43.30 155.59 125.98 .00 142.88 .00 351.21	300.00 681.00 150.00 3,500.00 2,000.00 176.00 137.50 44.00 167.17 .00 65.00 138.00 350.00 463.00	17.10 124.32 16.81 (2.11) 275.78 106.71 6.93 77.30 .70 11.58 (125.98) 65.00 (4.88) 350.00 111.79	2,582.68 4,969.63 1,243.06 979.63 26,000.93 17,320.59 1,538.51 828.65 404.08 1,458.09 1,133.82 630.00 1,363.96 3,575.00 4,404.64	2,700.00 6,129.00 1,350.00 945.00 31,500.00 1,584.00 1,584.00 1,237.50 396.00 1,504.53 .00 585.00 1,242.00 3,150.00 4,167.00	$\begin{array}{c} 117.32\\ 1,159.37\\ 106.94\\ (34.63)\\ 5,499.07\\ 679.41\\ 45.49\\ 408.85\\ (8.08)\\ 46.88\\ (1,133.82)\\ (45.00)\\ (121.96)\\ (425.00)\\ (237.64)\end{array}$	360.00 3,600.00 8,172.00 1,800.00 42,000.00 24,000.00 2,112.00 1,650.00 528.00 2,006.00 .00 780.00 1,656.00 4,200.00 5,556.00

Brickell 25, A Condo Assoc. Income/Expense Statement

Period: 09/01/14 to 09/30/14

			Period	: 09/01/14 to 0	19/30/14			
			Current Peri			Year-To-D		Yearly
Accoun	t Description	Actual	Budget	Variance	Actual	Budget	Variance	Budge
	Total Administrative	9,945.67	11,575.84	1,630.17	98,436.39	104,182.56	5,746.17	138,910.00
ltilities								
2100	Electricity	1,102.77	1,350.00	247.23	11,205.45	12,150.00	944.55	16,200.0
2200	Water & Sewer	824.42	800.00	(24.42)	9,783.68	7,200.00	(2,583.68)	9,600.0
2800	Telephone Lines	356.83	280.00	(76.83)	2,959.15	2,520.00	(439.15)	3,360.0
	Total Utilities	2,284.02	2,430.00	145.98	23,948.28	21,870.00	(2,078.28)	29,160.0
laintenar	ce Expenses							
4160	R&M-General	(2,422.30)	700.00	3,122.30	5,582.45	6,300.00	717.55	8,400.0
4170	R&M-Supplies	1,145.70	350.00	(795.70)	5,325.05	3,150.00	(2,175.05)	4,200.0
4175	R&M-Elevator	.00	250.00	250.00	580.00	2,250.00	1,670.00	3,000.0
4180	R&M-Air Conditioning	2,600.00	100.00	(2,500.00)	2,820.00	900.00	(1,920.00)	1,200.0
4185	R&M-Lighting	.00	100.00	100.00	.00	900.00	900.00	1,200.0
4190	R&M-Fire Equipment	.00	150.00	150.00	1,913.61	1,350.00	(563.61)	1,800.0
4195	R&M-Plumbing	1,100.00	300.00	(800.00)	2,953.83	2,700.00	(253.83)	3,600.0
	Total Maintenance Expenses	2,423.40	1,950.00	(473.40)	19,174.94	17,550.00	(1,624.94)	23,400.0
Site Impro	vements							
8100	Lawn Maintenance	150.00	150.00	.00	1,350.00	1,350.00	.00	1,800.0
8260	Landscape Replacement	.00	115.00	115.00	75.00	1,035.00	960.00	1,380.0
8300	Pest Control/Spraying	148.00	141.67	(6.33)	1,332.00	1,275.03	(56.97)	1,700.0
	Total Site Improvements	298.00	406.67	108.67	2,757.00	3,660.03	903.03	4,880.0
Contract S	ervices							
0100	Pool Maintenance	194.00	190.00	(4.00)	1,700.65	1,710.00	9.35	2,280.0
0200	R&M-Pool Repairs	.00	150.00	150.00	6,650.64	1,350.00	(5,300.64)	1,800.0
0400	Pool Permit	.00	12.00	12.00	125.25	108.00	(17.25)	144.0
2100	Fire Panel Monitoring	876.17	300.00	(576.17)	4,094.27	2,700.00	(1,394.27)	3,600.0
2300	Trash Collection	1,494.96	1,300.00	(194.96)	13,468.23	11,700.00	(1,768.23)	15,600.0
2500	Janitorial Services	600.00	600.00	.00	5,750.00	5,400.00	(350.00)	7,200.0
2650	Elevator Maintenance	1,095.66	1,050.00	(45.66)	9,643.94	9,450.00	(193.94)	12,600.0
2655	Elevator Permit	.00	45.00	45.00	.00	405.00	405.00	540.0
2700	Bulk Cable Services	1,540.07	1,500.00	(40.07)	13,713.56	13,500.00	(213.56)	18,000.0
	Total Contract Services	5,800.86	5,147.00	(653.86)	55,146.54	46,323.00	(8,823.54)	61,764.0
	TOTAL EXPENSES	20,751.95	21,509.51	757.56	199,463.15	193,585.59	(5,877.56)	258,114.0

Brickell 25, A Condo Assoc. Income/Expense Statement

Period: 09/01/14 to 09/30/14

		Current Period				Year-To-Date		
Account	Description	Actual	Budget	Variance	Actual	Budget	Variance	Budget
NET	INCOME/(LOSS)	611.65	(.01)	611.66	(7,799.11)	(.09)	(7,799.02)	.00
		=======================================	=========================			=======================	=======	===============

RECONCILIATION

10100 Operating-BB&T

Bank #: 01 Operating-BB&T G/L Acct Bal: 24,617.83 Bank Balance: 26,012.88 Statement date: 09/30/14

-	-	-	-	-	3	

Stateme	nt date: 09/3	50/14					
Chk-#	Date	Reference	С	Ir-date	Uncleared Checks	Uncleared Deposits	
OUTSTA 3826 3833 3834	NDING ITEN 09/23/14 09/30/14 09/30/14	MS: HOME DEPOT CREDIT AR SERVICE & REPAIR AR SERVICE & REPAIR Total Outstanding	CORP	_	295.05 450.00 650.00 1,395.05	.00	
		-	Bank Reconcil	iation Summa	ry ===		
Uncleare	ok Balance d Checks, C d Deposits, I		24,617.83 1,395.05 0.00	5 + Bank Stmt.	-	26,012.88 26,012.88 0.00	



889-12-01-00 40257 18 C 001 30 55 004 BRICKELL 25 INC A CONDOMINIUM ASSOCIATION / OPERATING ACCT C/O M & E ASSOCIATES OF MIAMI INC 13055 SW 42ND ST STE 203 MIAMI FL 33175-3410

Your account statement For 09/30/2014

Contact us BBT.com



(800) BANK-BBT or (800) 226-5228

Planning a major renovation project?

Don't deplete your association's financial resources. Consider a loan from BB&T Association Services, a leader in association lending.

- Major repairs and improvements for projects such as roofing, painting and concrete restoration .
- Emergency Lines of Credit Readily accessible funds to meet short term emergency borrowing needs. .
- Insurance premium financing .
 - 100 percent of annual premium to be repaid in 10 months
 - 80 percent of annual premium to be repaid in 12 months

For more information call BB&T Association Services at 727-549-1202 or toll free (888) 722-6669. All loans subject to credit approval. BB&T, Member FDIC.

ASSOC SVCS INTEREST CHECKING 1100003461589

Account summary

Your previous balance as of 08/31/2014	\$26,991.85
Checks	- 6,321.59
Other withdrawals, debits and service charges	- 14,968.89
Deposits, credits and interest	+ 20,311.51
Your new balance as of 09/30/2014	= \$26,012.88

Interest summary

Interest paid this statement period	\$1.14
2014 interest paid year-to-date	\$12.27
Interest rate	0.05%

Checks

DATE	CHECK #	AMOUNT(\$)	DATE	CHECK #	AMOUNT(\$)	DATE	CHECK #	AMOUNT(\$)
09/02	3803	773.61	09/15	3816	117.70	09/23	3822	64.20
09/08	*3809	200.80	09/18	3817	194.00	09/24	3823	53.75
09/04	*3811	948.00	09/15	3818	300.00	09/29	3824	80.00
09/08	3812	1,095.66	09/15	3819	786.45	09/29	3825	876.17
09/11	*3814	224.25	09/22	3820	148.00	09/24	* 3827	60.00
09/02	3815	59.00	09/22	3821	40.00	09/25	3828	300.00
* indicat	es a skip in seque	ntial check numbers a	Total ch	ecks	= \$6,321.59			

Other withdrawals, debits and service charges

DATE	DESCRIPTION	AMOUNT(\$)
09/05	ACH CORP DEBIT ADP - FEES ADP PAYROLL FEES BRICKNELL 25 INC A CON	71.44
09/09	ELEC PYMT FPL DIRECT DEBIT PPDA BRICKELL 25 INC CONDOM	1,102.77
09/11	ACH CORP DEBIT ADP - TAX ADP TX/FINCL SVC BRICKNELL 25 INC A CON	162.66
09/11	ACH CORP DEBIT ADP - TAX ADP TX/FINCL SVC BRICKNELL 25 INC A CON	796.99
09/11	ACH CORP DEBIT ONLINE PAY WASTE SERVICES M & E ASSOCIATES OF MI	1,494.96
		continued

ASSOC SVCS INTEREST CHECKING 1100003461589 (continued)

DATE	DESCRIPTION	AMOUNT(\$)
09/16	INTERNET PAYMENT COMCAST COMCAST 0440663831 SPA	1,540.07
09/19	ACH CORP DEBIT ADP - FEES ADP PAYROLL FEES BRICKNELL 25 INC A CON	71.44
09/22	INS PMT FIRST INSURANCE 3037 BRICKELL 25 INC., A CO	7,082.86
09/25	ACH CORP DEBIT ADP - TAX ADP TX/FINCL SVC BRICKNELL 25 INC A CON	188.55
09/25	RETURN DEPOSIT ITEM 99002093	441.59
09/25	RETURN DEPOSIT ITEM CHARGE	12.00
09/25	ACH CORP DEBIT ADP - TAX ADP TX/FINCL SVC BRICKNELL 25 INC A CON	881.31
09/29	Payment ATT PAYT BRICKELL 25	297.83
09/30	TELEPHONE PAYMENT M-DWASDPMT MDWS 000000538745088	12.65
09/30	TELEPHONE PAYMENT M-DWASDPMT MDWS 000000538743948	811.77
Total ot	her withdrawals, debits and service charges	= \$14,968.89

Deposits, credits and interest

DESCRIPTION	AMOUNT(\$)
REMOTE DEPOSIT	120.00
REMOTE DEPOSIT	1,621.91
CONSOL ELEC DEPOSIT 10	5,891.29
CONSOL ELEC BILL PAY DEPOSIT 1	484.92
CONSOLIDATED COUPON PAYMENT 1	501.43
REMOTE DEPOSIT	100.00
REMOTE DEPOSIT	1,856.59
CONSOLIDATED COUPON PAYMENT 1	530.32
REMOTE DEPOSIT	20.00
REMOTE DEPOSIT	2,435.79
CONSOL ELEC BILL PAY DEPOSIT 1	959.54
CONSOLIDATED COUPON PAYMENT 1	932.70
CONSOLIDATED COUPON PAYMENT 1	515.87
REMOTE DEPOSIT	20.00
REMOTE DEPOSIT	544.76
CONSOLIDATED COUPON PAYMENT 1	441.59
COUNTER DEPOSIT	507.46
CONSOLIDATED COUPON PAYMENT 2	883.18
CONSOLIDATED COUPON PAYMENT 2	943.02
CONSOLIDATED COUPON PAYMENT 1	1,000.00
NTEREST PAYMENT	1.14
sits, credits and interest	= \$20,311.51
	DESCRIPTION REMOTE DEPOSIT REMOTE DEPOSIT CONSOL ELEC DEPOSIT 10 CONSOL ELEC BILL PAY DEPOSIT 1 CONSOL IDATED COUPON PAYMENT 1 REMOTE DEPOSIT REMOTE DEPOSIT REMOTE DEPOSIT CONSOLIDATED COUPON PAYMENT 1 REMOTE DEPOSIT CONSOL ELEC BILL PAY DEPOSIT 1 CONSOL ELEC BILL PAY DEPOSIT 1 CONSOL ELEC BILL PAY DEPOSIT 1 CONSOL IDATED COUPON PAYMENT 1 REMOTE DEPOSIT CONSOL IDATED COUPON PAYMENT 1 REMOTE DEPOSIT CONSOLIDATED COUPON PAYMENT 1 CONSOLIDATED COUPON PAYMENT 2 CONSOLIDATED COUPON PAYMENT 2 CONSOLIDATED COUPON PAYMENT 1 INTEREST PAYMENT ssits, credits and interest



Questions, comments or errors?

For general questions/comments or to report errors about your statement or account, please call BB&T Phone24 at 1-800-BANK BBT (1-800-226-5228) 24 hours a day, 7 days a week. BB&T Phone24 Client Service Associates are available to assist you from 6 a.m. until midnight ET. You may also contact your local BB&T financial center. To locate a BB&T financial center in your area, please visit BBT.com.

Electronic fund transfers

In case of errors or questions about your electronic fund transfers, if you think your statement or receipt is wrong or if you need more information about a transfer on the statement or receipt, contact us as soon as possible. You may write to us at the following address:

- BB&T Liability Risk Management
- P.O. Box 996
- Wilson, NC 27894-0996

You may also call BB&T Phone24 at 1-800-BANK BBT or visit your local BB&T financial center. We must hear from you no later than sixty (60) days after we sent you the FIRST statement on which the error or problem appeared. Please provide the following information:

- Your name and account number
- Describe the error or transfer you are unsure about, and explain in detail why you believe this is an error or why you need more information
- The dollar amount of the suspected error

We will investigate your complaint/concern and promptly take corrective action. If we take more than ten (10) business days to complete our investigation, your account will be credited for the amount you think is in error, minus a maximum of \$50 if we have a reasonable basis to believe that an unauthorized electronic fund transfer has occurred. This will provide you with access to your funds during the time it takes us to complete our investigation. You may have no liability for unauthorized Check Card purchases, subject to the terms and conditions in the current BB&T Electronic Fund Transfer Agreement and Disclosures. If you have arranged for direct deposit(s) to your account, please call BB&T Phone24 at 1-800-BANK BBT to verify that a deposit has been made.

If your periodic statement shows transfers that you did not make, tell us at once. If you do not inform us within sixty (60) days after the statement was mailed to you, you may not get back any money you lost after sixty (60) days. This will occur if we can prove that we could have stopped someone from taking the money if you had informed us in time. If a good reason kept you from informing us, we will extend the time periods.

Important information about your Constant Credit Account

Once advances are made from your Constant Credit Account, an INTEREST CHARGE

will automatically be imposed on the account's outstanding "Average daily balance." The **INTEREST CHARGE** is calculated by applying the "Daily periodic rate" to the "Average daily balance" of your account (including current transactions) and multiplying this figure by the number of days in the billing cycle. To get the "Average daily balance," we take the beginning account balance each day, add any new advances or debits, and subtract any payments or credits and the last unpaid **INTEREST CHARGE**. This gives us the daily balance. Then we add all of the daily balances for the billing cycle and divide the total by the number of days in the billing cycle. This gives us the "Average daily balance."

Billing rights summary

In case of errors or questions about your Constant Credit statement

If you think your statement is incorrect, or if you need more information about a Constant Credit transaction on your statement, please call 1-800-BANK BBT or visit your local BB&T financial center. To dispute a payment, please write to us on a separate sheet of paper at the following address:

BankCard Services Division

P.O. Box 200

Wilson, NC 27894-0200

We must hear from you no later than sixty (60) days after we sent you the FIRST statement on which the error or problem appeared. You may telephone us, but doing so will not preserve your rights. In your letter, please provide the following information:

- Your name and account number
- Describe the error or transfer you are unsure about, and explain in detail why you believe this is an error or why you need more information
- The dollar amount of the suspected error

During our investigation process, you are not responsible for paying any amount in question; you are, however, obligated to pay the items on your statement that are not in question. While we investigate your question, we cannot report you as delinquent or take any action to collect the amount in question.

Mail-in deposits


If you wish to mail a deposit, please send a deposit ticket and check to your local BB&T financial center. Visit BBT.com to locate the BB&T financial center closest to you. <u>Please do not send cash.</u>

Change of address

If you need to change your address, please visit your local BB&T financial center or call BB&T Phone24 at 1-800-BANK BBT (1-800-226-5228).


How to Reconcile Your Account		Outstan	ding Checks and	d Other Debits (Sec	ction A)
		Date/Check #	Amount	Date/Check #	Amount
1. List the new balance of your account from your latest statement here:					
 Record any outstanding debits (checks, check card purchases, ATM withdrawals, electronic transactions, etc.) in section A. Record the transaction date, the check number or type of debit and the debit amount. Add up all of the debits, and enter the sum here: 					
 Subtract the amount in line 2 above from the amount in line 1 above and enter the total here: 					
 Record any outstanding credits in section B. Record the transaction date, credit type and the credit amount. Add up all of the credits and enter the sum here: 		Quitstand	ing Doposits ar	d Other Credits (S	oction R)
		Date/Type	Amount	Date/Type	Amount
5. Add the amount in line 4 to the amount in line 3 to find your balance. Enter the sum here. This amount should match the balance in your register.			Allount		Anount
For more information, please contact your local BB&T relationship mana BBT.com, or contact BB&T Phone24 at 1-800-BANK BBT (1-800-226-52	ager, visit 228).				

Member FDIC



■ PAGE 4 OF 7










		Image: State	PAYEE STAR
L CHECK# : 3825 \$876.17	CHECK# : 3	825 \$876.17	
ноложителя и лание в исловия и выблаго в исловия ветское и исловия и выблаго в исловия ветское и исловия и выблаго в исловия номи, покова и исловия номи, покова	003827 Dote: 0923/14 	M6:1940000T1000H	Andre Star Angelander
CHECK#: 3827 \$60.00	CHECK#:3	827 \$60.00	
Briskell 23, A Condo Asnos. OM & E Associates of Mani, 19055 SW 42 Ereet, SUI 203 Marri FL 33175 Pay Exactly THREE HUNDRED AND 00/100 DOLLARS To The Construction of the Mark Money of th	003828 Date: 09/23/14 		International and and an and and
CHECK#: 3828 \$300.00	CHECK# : 3	828 \$300.00	

CASH DISBURSEMENTS

Check-date	Check-#	Vend-#	Vend	dor Name		Check-amount	Refere	ence
Cash acco	ount #:	10100	Operati	ng-BB&T				
)/01/14	3811	1	M & E ASSOCIATE	s of Miami, ind	C	948.00	SEP/14/MANAGEM	ENT FEES
			Invoice-# 126764204	Inv-date 9/01/14	Acct # 70110	Eff-date 9/01/14	Amount-paid 948.00	Reference SEP/14/MANAGEMENT FEES
9/01/14	3812	1268	OTIS ELEVATOR (COMPANY		1,095.66	SEP/14SERV ELEV	/ATOR OTIS
			Invoice-# TA005223X914	Inv-date 9/01/14	Acct # 82650	Eff-date 9/01/14	Amount-paid 1,095.66	Reference SEP/14SERV ELEVATOR OTIS
9/02/14	3814	87	UNIWASHER, INC.			224.25	REPAIRED TIMER	5TH FLOOR
		Vchr-#	Invoice-#	Inv-date	Acct #	Eff-date	Amount-paid	Reference
		2007	47464	8/18/14	74160	8/27/14	224.25	REPAIRED TIMER 5TH FLOOR
9/02/14	3815	801	CHARLES LIPMAN			59.00	SEP/14PHONE REI	MBURSEMT
		Vchr-#	Invoice-#	Inv-date	Acct #	Eff-date	Amount-paid	Reference
		2008	SEP01/2014 CELL	9/02/14	72800	9/02/14	59.00	SEP/14PHONE REIMBURSEMT
9/08/14	3816	403	CORAL WAY LOCH	(SMITH CORP		117.70	EMERGEN.REMOV	/E BROKEN KEY
		Vchr-#	Invoice-#	Inv-date	Acct #	Eff-date	Amount-paid	Reference
		2009	34941	9/02/14	74160	9/02/14	117.70	EMERGEN.REMOVE BROKEN KEY
9/08/14	3817	412	ALL FLORIDA POC	OL & SPA CENTE	ER	194.00	SEP/14- POOL SEF	RVICE
		Vchr-#	Invoice-#	Inv-date	Acct #	Eff-date	Amount-paid	Reference
		2015	9888877-IN POOL	9/04/14	80100	9/04/14	194.00	SEP/14- POOL SERVICE
9/08/14	3818	872	KIRENIA MOREJO	N B.		300.00	8/18/14-8/29/14JAN	ITORIAL
			Invoice-# 9/4/14 JANITOR	Inv-date 9/05/14	Acct # 82500	Eff-date 9/05/14	Amount-paid 300.00	Reference 8/18/14-8/29/14JANITORIAL
9/08/14	3819	1512	CJ&K ELECTRON	CS SECURITY		786.45	20TRANSMITTER,S	SHIPP&HANDL
			Invoice-# 29213	Inv-date 9/03/14	Acct # 74160	Eff-date 9/05/14	Amount-paid 786.45	Reference 20TRANSMITTER,SHIPP&HANDL
9/08/14	3820	3201	BUG OFF EXTERM	IINATORS		148.00	SEP- PEST CONTR	ROL BUGOFF
		Vchr-#	Invoice-#	Inv-date	Acct #	Eff-date	Amount-paid	Reference
		2014	700414 SEP/14	9/04/14	78300	9/04/14	148.00	SEP-PEST CONTROL BUGOFF

CASH DISBURSEMENTS

Check-date	Check-#	Vend-#	Vend	or Name		Check-amount	Refere	ence
/08/14	3821	569881	ESSENTIAL SCREE	ENING		40.00	06-802 SCREENING	3
			Invoice-# 4460 09/02/14	Inv-date 9/03/14	Acct # 60900	Eff-date 9/03/14	Amount-paid 40.00	Reference 06-802 SCREENING
9/08/14	3822	403	CORAL WAY LOCK	SMITH CORP		64.20	4 MEDECO KEYS	
			Invoice-# 34947	Inv-date 8/06/14	Acct # 74170	Eff-date 9/03/14	Amount-paid 64.20	Reference 4 MEDECO KEYS
9/08/14	90814	(M)250	FLORIDA POWER	& LIGHT		1,102.77	SEP14#18066-7206	37 FPL ACH
			Invoice-# JUL30-AUG28 FPL	Inv-date 9/04/14	Acct # 72100	Eff-date 9/04/14	Amount-paid 1,102.77	Reference SEP14#18066-72067 FPL ACH
9/10/14	91014	(M)792	PROGRESSIVE WA	ASTE SOLUTION	١S	1,494.96	SEP/14-#00840573	10 WASTE
			Invoice-# 0001288459 SEP	Inv-date 9/10/14	Acct # 82300	Eff-date 9/10/14	Amount-paid 1,494.96	Reference SEP/14-#0084057310 WASTE
9/12/14	3823	1	M & E ASSOCIATE	s of Miami, inc	2	53.75	AUG/14 BACKCHA	RGES
			Invoice-# 126764321 BKCHG	Inv-date 9/09/14	Acct # 70280	Eff-date 9/09/14	Amount-paid 53.75	Reference AUG/14 BACKCHARGES
9/12/14	3824	569881	ESSENTIAL SCREE	ENING		80.00	06-501 SCREENING	3
			Invoice-# 4479 09/08/14	Inv-date 9/09/14	Acct # 60900	Eff-date 9/09/14	Amount-paid 80.00	Reference 06-501 SCREENING
9/12/14	3825	1018	RED HAWK FIRE S	ECURITY, LLC		876.17	SEP/14-NOV/14 QL	JARTER F/A
			Invoice-# 2894485 ANN-ISP	Inv-date 9/12/14	Acct # 82100	Eff-date 9/12/14	Amount-paid 876.17	Reference SEP/14-NOV/14 QUARTER F/A
9/15/14	91514	(M)995	COMCAST			1,540.07	SEP#0440663831C	ABLE ACH
			Invoice-# 09/01-09/30CABL	Inv-date 9/04/14	Acct # 82700	Eff-date 9/04/14	Amount-paid 1,540.07	Reference SEP#0440663831CABLE ACH
9/21/14	92114		FIRST INSURANCE Invoice-# 1943037- 5OF10	FUNDING COF Inv-date 9/16/14	RP. Acct # 33000	7,082.86 Eff-date 9/16/14	SEP-1943037FIF IN Amount-paid 7,082.86	
Cash acco	ount #:	10100	Operatir	ng-BB&T				
9/23/14	3826	75	HOME DEPOT CRE	DIT SERVICES		295.05	6035 3225 0282 952	20 DEPOT

CASH DISBURSEMENTS

Vchr# Invoice# Inv-date Acct# Eff-date Amount-paid Reference 22314 3828 872 KIRENIA MOREJON B. 300.00 9/01/14-9/12/14JANITORIAL 22314 3828 872 KIRENIA MOREJON B. 300.00 9/01/14-9/12/14JANITORIAL 22314 3828 872 KIRENIA MOREJON B. 300.00 9/01/14-9/12/14JANITORIAL 22714 92714 Invoice# Inv-date Acct# Eff-date Amount-paid Reference 22714 92714 Mj903 AT&T 297.83 SEP14#3058540033AT&T ACH 22914 92714 Invoice# Inv-date Acct# Eff-date Amount-paid Reference 2025 SEP11-OCT10 ATT 9/19/14 72800 9/19/14 297.83 SEP14#3058540033AT&T ACH 29/14 92914 (Mj604 MIAMI DADE WATER & SEWER DEPT 824.42 2031 8/14/14-9/11/14 9/29/14 72200 9/29/14 811.77 SEP #75558352200 WATER&SEW 2030	Check-date	Check-#	Vend-#	Vend	or Name		Check-amount	Refere	ence
1/23/14 3827 801 CHARLES LIPMAN 60.00 TRASH PICK UP, ILOAD Voir# Invoice# Inv-date Acct # Eff-date Amount-paid Reference 1/23/14 3828 872 KIRENIA MOREJON B. 300.00 9/01/14-9/12/14JANITORIAL 1/23/14 3828 872 KIRENIA MOREJON B. 300.00 9/01/14-9/12/14JANITORIAL 1/23/14 3828 872 KIRENIA MOREJON B. 300.00 9/01/14-9/12/14JANITORIAL 1/27/14 3208 9/22/14 JANITOR 9/23/14 82500 9/23/14 300.00 9/01/14-9/12/14JANITORIAL 1/27/14 9/214 (MJ903 AT&T 297.83 SEP14#3058540033AT& ACH 1/27/14 9/29/14 MIMI DADE WATER & SEWER DEPT 8/4.42 297.83 SEP14#3058540033AT& ACH 1/29/14 9/23/14 7/2000 9/19/14 7/200 9/29/14 8/17.7 SEP PTS58352200 WATER&SEW 1/20/14 3833 VOID MIMI DADE WATER & SEWER DEPT 8/4.42 8/17.7 SEP PTS58352200 WATER&SEW 1/20/14 3833 VOID MIMI DADE WATER & SEWER DER 0.00 0.00			Vchr-#	Invoice-#	Inv-date	Acct #	Eff-date	Amount-paid	Reference
Vchr#Invoice#Inv-dateAcct#Eff-dateAmount-paidReference20299-22:149/22/14741609/23/14 300.00 9/01/14-9/12/14JANITORIAL23/143828872KIRENIA MOREJON B. 300.00 9/01/14-9/12/14JANITORIAL22/1420299/22/14JANITOR9/23/14825009/23/14 300.00 9/01/14-9/12/14JANITORIAL27/1492714 (M)903AT&T297.83SEP14#3058540033AT&T ACH27/1492714 (M)903AT&T297.83SEP14#3058540033AT&T ACH2025SEP11-OCT10 ATT9/19/14728009/19/142.97.83SEP14#3058540033AT&T ACH29/149/29/140/11/149/29/14728009/11/142.97.83SEP14#3058540033AT&T ACH29/149/29/140/12/149/29/14728009/11/142.97.83SEP14#3058540033AT&T ACH29/149/29/140/12/149/29/14728009/11/142.97.83SEP14#3058540033AT&T ACH29/149/29/140/12/14722009/12/148/24.422.97.83SEP14#3058540033AT&T ACH29/1410/11/149/29/147/22009/29/1411.77SEP #7558352200 WATER&SEW20118/14/14-9/11/149/29/147/22000/00811.77SEP #6558352200 WATER&SEW20113833569876AR SERVICE & REPAIR CORP0/000/00450.00PLUMBING REPAIR WASHER D.201143833569876AR SERVICE & REPAIR CORP650.00REPAIR WASHER			2026	8/14/14-9/7/14	9/19/14	74170	9/19/14		
2029 9-22-14 9/22/14 74160 9/23/14 60.00 TRASH PICK UP, 1LOAD 2/23/14 3828 872 KIRENIA MOREJON B. 300.00 9/01/14-9/12/14JANITORIAL 2/23/14 Invoice-# Invoice-# Invoice-# Inv-date Acct # Eff-date Amount-paid Reference 2/27/14 9/27/14 M/900 AT&T 297.83 SEP14#3058540033AT&T ACH 2/27/14 9/27/14 Inv-date Acct # Eff-date Amount-paid Reference 2/27/14 9/27/14 Inv-date Acct # 297.83 SEP14#3058540033AT&T ACH 2/27/14 9/29/14 MIAMI DADE WATER & SEWER DEPT 8/24.42 Amount-paid Reference 2/29/14 8/311/17 SEP14#3058540033AT&T ACH 9/29/14 7/2200 9/29/14 8/17.7 SEP14#3058540033AT&T ACH 2/2014 8/311/17 SEP14#3058540033AT&T ACH 8/17.7 SEP14#3058540033AT&T ACH 2/2014 8/311/17 SEP14#3058540033AT&T ACH 9/29/14 7/2200 9/29/14 8/17.7	/23/14	3827	801	CHARLES LIPMAN			60.00	TRASH PICK UP , 1	ILOAD
y/23/14 328 872 KIRENIA MOREJON B. 300.00 $9/01/14-9/12/14JANITORIAL$ $y/23/14$ $y/20$ $y/23/14$ $y/20/14$ <t< td=""><td></td><td></td><td>Vchr-#</td><td>Invoice-#</td><td>Inv-date</td><td>Acct #</td><td>Eff-date</td><td>Amount-paid</td><td>Reference</td></t<>			Vchr-#	Invoice-#	Inv-date	Acct #	Eff-date	Amount-paid	Reference
Vchr#Invoice# 2028Inv-date 9/2/14 JANITORAcct # 9/2/14Eff-date 9/2/14Amount-paid 300.00Reference 9/11/14-9/12/14JANITORIAL2027/1492714 (M)903AT&T297.83SEP14#3058540033AT&TACH2027/1492714 (M)903AT&T1nv-date 9/19/14Acct # 72800Eff-date 9/19/14Amount-paid 297.83Reference 829.422025SEP11-OCT10 ATT9/19/14728009/19/14297.83SEP14#3058540033AT&TACH20214Vchr# 2025Invoice# 2021Inv-date 9/19/14Acct # 72200Eff-date 9/29/14Amount-paid 297.83Reference 824.4220214Vchr# 2032Invoice# 8/14/14-9/11/14Inv-date 9/29/14Acct # 72200Eff-date 9/29/14Amount-paid 81.177Reference 81.1772030/143331VOID 3332VOID 3333Se9876AR SERVICE & REPAIR CORP.00 .00.00 .002030/14333369876AR SERVICE & REPAIR CORP.00 .00.00.002030/14333369876AR SERVICE & REPAIR CORP.00 .00.002030/14333369876AR SERVICE & REPAIR CORPEff-date .925/14Amount-paid .41915Reference .450.002031/143834569876AR SERVICE & REPAIR CORP.650.00REPAIR WASHER D.2030/143834569876AR SERVICE & REPAIR CORP.650.00REPAIR WASHER D.2031/143834569876AR SERVICE & REPAIR CORP.			2029	9-22-14	9/22/14	74160	9/23/14	60.00	TRASH PICK UP , 1LOAD
2028 9/22/14 JANITOR 9/23/14 82500 9/23/14 300.00 9/01/14-9/12/14 JANITORIAL 9/27/14 92714 (M)903 AT&T 297.83 SEP14#3058540033AT&T ACH Vchr# invoice# invoice# 2025 Inv-date 9/19/14 Acct# 72800 Eff-date 9/19/14 Amount-paid 297.83 Reference 297.83 9/29/14 92914 (M)604 MIAMI DADE WATER & SEWER DEPT 824.42 824.42 Reference 8200 WATER& SEWER 2001 9/29/14 811.77 SEP #7558352200 WATER& SEW 9/20/14 9/29/14 9/29/14 72200 9/29/14 811.77 SEP #7558352200 WATER& SEW 9/30/14 3831 VOID	9/23/14	3828	872	KIRENIA MOREJON	NB.		300.00	9/01/14-9/12/14JAN	ITORIAL
927/14 92714 (M)903 AT&T 277.83 SEP14#3058540033AT&T ACH 927.14 92714 Invoice# Invoice# Invoide Acct# Eff-date Amount-paid Reference 927.14 92914 (M)604 MIAMI DADE WATER & SEWER DEPT 824.42 821.42			Vchr-#	Invoice-#	Inv-date	Acct #	Eff-date	Amount-paid	Reference
Vchr# Invoice# Inv-date Acct # Eff-date Amount-paid Reference 9/29/14 92914 (M)604 MIAMI DADE WATER & SEWER DEPT 824.42 824.42 Vchr# Invoice# Inv-date Acct # Eff-date Amount-paid Reference 9/29/14 92914 (M)604 MIAMI DADE WATER & SEWER DEPT 824.42 824.42 827.83 SEP 14/3058540033AT& ACH 9/29/14 9/29/14 9/29/14 72200 9/29/14 811.77 SEP #7558352200 WATER&SEW 9/30/14 3831 VOID Vchr# Inv-date Acct # Eff-date Amount-paid Reference 9/30/14 3833 VOID VCID 9/29/14 72200 9/29/14 12.65 SEP #8558352200 WATER&SEW 9/30/14 3833 VOID VCID 0.00 0.00 0.00 0.00 0.00 0.00 0.00 0.00 0.00 0.00 0.00 0.00 0.00 0.00 0.00 0.00 0.00 0.00 <			2028	9/22/14JANITOR	9/23/14	82500	9/23/14	300.00	9/01/14-9/12/14JANITORIAL
2025 SEP11-OCT10 ATT 9/19/14 72800 9/19/14 297.83 SEP14#3058540033AT&T ACH 9/29/14 92914 MIAMI DADE WATER & SEWER DEPT 824.42 824.42 Reference 2031 8/1414-9/11/14 9/29/14 72200 9/29/14 811.77 SEP #7558352200 WATER&SEW 2032 8/14/14-9/11/14 9/29/14 72200 9/29/14 811.77 SEP #7558352200 WATER&SEW 9/30/14 3831 VOID VOID 00 9/29/14 72200 9/29/14 824.42 9/30/14 3832 VOID 9/30/14 3833 569876 AR SERVICE & REPAIR CORP 9/30/14 3833 569876 AR SERVICE & REPAIR CORP Mount-paid Reference 9/30/14 3834 569876 AR SERVICE & REPAIR CORP 650.00 REPAIR WASHER D. 9/30/14 3834 569876 AR SERVICE & REPAIR CORP 650.00 REPAIR WASHER DRAIN 2FLOO 9/30/14 3834 569876 AR SERVICE & REPAIR CORP 650.00 <td>9/27/14</td> <td>92714</td> <td>(M)903</td> <td>AT&T</td> <td></td> <td></td> <td>297.83</td> <td>SEP14#305854003</td> <td>3AT&T ACH</td>	9/27/14	92714	(M)903	AT&T			297.83	SEP14#305854003	3AT&T ACH
9/29/14 92914 (M)604 MIAMI DADE WATER & SEWER DEPT 824.42 Vchr# Invoice# Invoice# Acct # Eff-date 9/29/14 Amount-paid 9/29/14 Reference 811.77 SEP #7558352200 WATER&SEW 9/30/14 3831 VOID 9/30/14 8/14/14-9/11/14 9/29/14 72200 9/29/14 811.77 SEP #7558352200 WATER&SEW 9/30/14 3831 VOID 9/30/14 8/383 VOID 3632 AR SERVICE & REPAIR CORP 00 450.00 00 9/20/14 8/24.42 9/30/14 3833 569876 AR SERVICE & REPAIR CORP 00 450.00 PLUMBING REPAIR WASHER D. 9/30/14 3833 569876 AR SERVICE & REPAIR CORP Eff-date 9/25/14 Amount-paid 7195 Reference 9/26/14 9/30/14 3834 569876 AR SERVICE & REPAIR CORP 650.00 REPAIR WASHER D. 9/30/14 3834 569876 AR SERVICE & REPAIR CORP 650.00 REPAIR WASHER DRAIN 2FLOO 9/30/14 3834 569876 AR SERVICE & REPAIR CORP Eff-date Amount-paid Reference 9/30/14 3834 569876 AR SERVICE & REPAIR CORP 650.00 REPAIR WASHER DRAIN 2FLO			Vchr-#	Invoice-#	Inv-date	Acct #	Eff-date	Amount-paid	Reference
Vchr# Invoice# Inv-date Acct # Eff-date Amount-paid Reference 2031 8/1414-9/11/14 9/29/14 72200 9/29/14 811.77 SEP #7558352200 WATER&SEW 2032 8/14/14-9/11/14 9/29/14 72200 9/29/14 12.65 SEP #8558352200 WATER&SEW 9/30/14 3831 VOID			2025	SEP11-OCT10 ATT	9/19/14	72800	9/19/14	297.83	SEP14#3058540033AT&T ACH
2031 8/1414-9/11/14 9/29/14 72200 9/29/14 811.77 SEP #7558352200 WATER&SEW 2032 8/14/14-9/11/14 9/29/14 72200 9/29/14 12.65 SEP #8558352200 WATER&SEW 9/30/14 3831 VOID Totals: 824.42 9/30/14 3832 VOID .00 .00 9/30/14 3833 569876 AR SERVICE & REPAIR CORP .00 9/30/14 3833 569876 AR SERVICE & REPAIR CORP .00 9/30/14 3833 569876 AR SERVICE & REPAIR CORP .00 9/30/14 3834 569876 AR SERVICE & REPAIR CORP .00 9/30/14 3834 569876 AR SERVICE & REPAIR CORP .00 9/30/14 3834 569876 AR SERVICE & REPAIR CORP .00 9/30/14 3834 569876 AR SERVICE & REPAIR CORP .650.00 REPAIR WASHER DRAIN 2FLOO 9/30/14 3834 569876 AR SERVICE & REPAIR CORP .650.00 REPAIR WASHER DRAIN 2FLOO	9/29/14	92914	(M)604	MIAMI DADE WATE	R & SEWER DI	EPT	824.42		
2032 8/14/14-9/11/14 9/29/14 72200 9/29/14 12.65 SEP #8558352200 WATER&SEW 7014 3831 VOID 100 100 100 100 9/30/14 3832 VOID 100 100 100 100 9/30/14 3833 569876 AR SERVICE & REPAIR CORP 100 100 100 9/30/14 3833 569876 AR SERVICE & REPAIR CORP 100 100 100 100 9/30/14 3833 569876 AR SERVICE & REPAIR CORP 100 100 100 100 100 100 9/30/14 3833 569876 AR SERVICE & REPAIR CORP 650.00 REPAIR WASHER D. 100			Vchr-#	Invoice-#	Inv-date	Acct #	Eff-date	Amount-paid	Reference
Totals: Totals: 824.42 9/30/14 3831 VOID .00 9/30/14 3832 VOID 9/30/14 3833 569876 AR SERVICE & REPAIR CORP .00 Vchr# Invoice=# Inv-date Acct # Eff-date Amount-paid Reference 9/30/14 3834 569876 AR SERVICE & REPAIR CORP 650.00 REPAIR WASHER D. 9/30/14 3834 569876 AR SERVICE & REPAIR CORP 650.00 REPAIR WASHER D. 9/30/14 3834 569876 AR SERVICE & REPAIR CORP 650.00 REPAIR WASHER D. 9/30/14 3834 569876 AR SERVICE & REPAIR CORP 650.00 REPAIR WASHER D.			2031	8/1414-9/11/14	9/29/14	72200	9/29/14	811.77	SEP #7558352200 WATER&SEW
9/30/14 3831 VOID .00 9/30/14 3832 VOID 9/30/14 3833 569876 AR SERVICE & REPAIR CORP .00 9/30/14 3833 569876 AR SERVICE & REPAIR CORP 450.00 PLUMBING REPAIR WASHER D. Vchr# Invoice# Inv-date Acct # Eff-date Amount-paid Reference 2030 963 9/25/14 74195 9/26/14 450.00 PLUMBING REPAIR WASHER D. 9/30/14 3834 569876 AR SERVICE & REPAIR CORP 650.00 REPAIR WASHER DRAIN 2FLOO 9/30/14 3834 569876 AR SERVICE & REPAIR CORP 650.00 REPAIR WASHER DRAIN 2FLOO			2032	8/14/14-9/11/14	9/29/14	72200	9/29/14	12.65	SEP #8558352200 WATER&SEW
9/30/14 3832 VOID .00 .00 .00 9/30/14 3833 569876 AR SERVICE & REPAIR CORP .00 450.00 PLUMBING REPAIR WASHER D. Vchr-# Invoice-# Inv-date Acct # Eff-date Amount-paid Reference 9/30/14 3834 569876 AR SERVICE & REPAIR CORP 650.00 REPAIR WASHER D. 9/30/14 3834 569876 AR SERVICE & REPAIR CORP 650.00 REPAIR WASHER D. 9/30/14 3834 569876 AR SERVICE & REPAIR CORP 650.00 REPAIR WASHER D.							Totals:	824.42	
9/30/14 3833 569876 AR SERVICE & REPAIR CORP 450.00 PLUMBING REPAIR WASHER D. Vchr-# Invoice-# Inv-date Acct # Eff-date Amount-paid Reference 9/30/14 3834 569876 AR SERVICE & REPAIR CORP 569.00 REPAIR WASHER D. 9/30/14 3834 569876 AR SERVICE & REPAIR CORP 650.00 REPAIR WASHER DRAIN 2FLOO Vchr-# Invoice-# Inv-date Acct # Eff-date Amount-paid Reference	9/30/14	3831	VOID				.00		
Vchr-# Invoice-# Inv-date Acct # Eff-date Amount-paid Reference 2030 963 9/25/14 74195 9/26/14 450.00 PLUMBING REPAIR WASHER D. 9/30/14 3834 569876 AR SERVICE & REPAIR CORP 650.00 REPAIR WASHER DRAIN 2FLOO Vchr-# Invoice-# Inv-date Acct # Eff-date Amount-paid Reference	9/30/14	3832	VOID				.00		
2030 963 9/25/14 74195 9/26/14 450.00 PLUMBING REPAIR WASHER D. 9/30/14 3834 569876 AR SERVICE & REPAIR CORP 650.00 REPAIR WASHER DRAIN 2FLOO Vchr-# Invoice-# Inv-date Acct # Eff-date Amount-paid Reference	9/30/14	3833	569876	AR SERVICE & REI	PAIR CORP		450.00	PLUMBING REPAIR	R WASHER D.
9/30/14 3834 569876 AR SERVICE & REPAIR CORP 650.00 REPAIR WASHER DRAIN 2FLOO Vchr-# Invoice-# Inv-date Acct # Eff-date Amount-paid Reference					Inv-date	Acct #	Eff-date	Amount-paid	Reference
Vchr-# Invoice-# Inv-date Acct # Eff-date Amount-paid Reference			2030	963	9/25/14	74195	9/26/14	450.00	PLUMBING REPAIR WASHER D.
	9/30/14	3834	569876	AR SERVICE & REI	PAIR CORP		650.00	REPAIR WASHER	DRAIN 2FLOO
2033 965 9/29/14 74195 9/29/14 650.00 REPAIR WASHER DRAIN 2FLOO			Vchr-#	Invoice-#	Inv-date	Acct #	Eff-date	Amount-paid	Reference
			2033	965	9/29/14	74195	9/29/14	650.00	REPAIR WASHER DRAIN 2FLOO
Totals: 19,085.14					Totals:		19,085.14		

Page: 1

AGED OWNER BALANCES: AS OF Sept. 30, 2014 ACCOUNT NUMBER SEQUENCE

Owner or I	Renter						
UNIT #	NAME	CURRENT	OVER 31	OVER 61	OVER 365	TOTAL	STATUS
201	PAOLA SUAREZ	0.00	0.00	35.00	0.00	35.00	Friendly Letter
202	Santiago Pellegrini	507.54	0.00	31.71	38.29	577.54	Friendly Letter
302	PAOLA SUAREZ BELLIDO	0.00	0.00	35.00	0.00	35.00	Friendly Letter
304	Ramiro Jimenez	453.59	0.00	0.00	0.00	453.59	
604	Maria Staley	519.68	0.00	25.00-	25.00	519.68	Friendly Letter
703	NORMA RAMIREZ	0.06	0.00	0.00	0.00	0.06	
901	CRYSTAL MARIE ADAMS	0.00	0.00	35.00	0.00	35.00	Friendly Letter
904	MYRNA SANTOS MAYOR	530.32	10.00	0.00	0.00	540.32	Friendly Letter
1001	Lourdes Camps	540.50	0.00	90.00-	160.00	610.50	Friendly Letter
1002	MOHAMMED ALFODARI	1.18	0.00	0.00	0.00	1.18	
1202	JORGE DAVILA	1.97	0.00	0.00	0.00	1.97	
	TOTAL:	2554.84	10.00	21.71	223.29	2809.84	
	UNIT # 201 202 302 304 604 703 901 901 904 1001 1002	201PAOLA SUAREZ202Santiago Pellegrini302PAOLA SUAREZ BELLIDO304Ramiro Jimenez604Maria Staley703NORMA RAMIREZ901CRYSTAL MARIE ADAMS904MYRNA SANTOS MAYOR1001Lourdes Camps1002MOHAMMED ALFODARI1202JORGE DAVILA	UNIT #NAMECURRENT201PAOLA SUAREZ0.00202Santiago Pellegrini507.54302PAOLA SUAREZ BELLIDO0.00304Ramiro Jimenez453.59604Maria Staley519.68703NORMA RAMIREZ0.06901CRYSTAL MARIE ADAMS0.00904MYRNA SANTOS MAYOR530.321001Lourdes Camps540.501002MOHAMMED ALFODARI1.181202JORGE DAVILA1.97	UNIT # NAME CURRENT OVER 31 201 PAOLA SUAREZ 0.00 0.00 202 Santiago Pellegrini 507.54 0.00 302 PAOLA SUAREZ BELLIDO 0.00 0.00 304 Ramiro Jimenez 453.59 0.00 604 Maria Staley 519.68 0.00 703 NORMA RAMIREZ 0.06 0.00 901 CRYSTAL MARIE ADAMS 0.00 0.00 904 MYRNA SANTOS MAYOR 530.32 10.00 1001 Lourdes Camps 540.50 0.00 1002 MOHAMMED ALFODARI 1.18 0.00 1202 JORGE DAVILA 1.97 0.00	UNIT # NAME CURRENT OVER 31 OVER 61 201 PAOLA SUAREZ 0.00 0.00 35.00 202 Santiago Pellegrini 507.54 0.00 31.71 302 PAOLA SUAREZ BELLIDO 0.00 0.00 35.00 304 Ramiro Jimenez 453.59 0.00 0.00 604 Maria Staley 519.68 0.00 25.00- 703 NORMA RAMIREZ 0.06 0.00 0.00 901 CRYSTAL MARIE ADAMS 0.00 0.00 35.00 904 MYRNA SANTOS MAYOR 530.32 10.00 0.00 1001 Lourdes Camps 540.50 0.00 90.00- 1002 MOHAMMED ALFODARI 1.18 0.00 0.00 1202 JORGE DAVILA 1.97 0.00 0.00	UNIT # NAME CURRENT OVER 31 OVER 61 OVER 365 201 PAOLA SUAREZ 0.00 0.00 35.00 0.00 202 Santiago Pellegrini 507.54 0.00 31.71 38.29 302 PAOLA SUAREZ BELLIDO 0.00 0.00 35.00 0.00 304 Ramiro Jimenez 453.59 0.00 0.00 0.00 604 Maria Staley 519.68 0.00 25.00 25.00 703 NORMA RAMIREZ 0.06 0.00 0.00 0.00 901 CRYSTAL MARIE ADAMS 0.00 0.00 0.00 0.00 904 MYRNA SANTOS MAYOR 530.32 10.00 0.00 0.00 1001 Lourdes Camps 540.50 0.00 90.00 160.00 1002 MOHAMMED ALFODARI 1.18 0.00 0.00 0.00 1202 JORGE DAVILA 1.97 0.00 0.00 0.00	UNIT # NAME CURRENT OVER 31 OVER 61 OVER 365 TOTAL 201 PAOLA SUAREZ 0.00 0.00 35.00 0.00 35.00 202 Santiago Pellegrini 507.54 0.00 31.71 38.29 577.54 302 PAOLA SUAREZ BELLIDO 0.00 0.00 35.00 0.00 35.00 304 Ramiro Jimenez 453.59 0.00 0.00 0.00 453.59 604 Maria Staley 519.68 0.00 25.00 25.00 519.68 703 NORMA RAMIREZ 0.06 0.00 0.00 0.00 35.00 901 CRYSTAL MARIE ADAMS 0.00 0.00 35.00 90.00 160.00 540.32 1001 Lourdes Camps 540.50 0.00 90.00 160.00 610.50 1002 MOHAMMED ALFODARI 1.18 0.00 0.00 1.18 1202 JORGE DAVILA 1.97 0.00 0.00 1.97

AGED OWNER BALANCES: AS OF Sept. 30, 2014 ACCOUNT NUMBER SEQUENCE

* - Previous Owner or Renter

ACCOUNT # UNIT # NAME CURRENT OVER 31 OVER 61 OVER 365 TOTAL STATUS

REPORT SUMMARY

CODE N/A	DESCRIPTION	ACCOUNT #	CURRENT	OVER 31	OVER 61	OVER 365	TOTAL
A1	Maintenance Fee	11000	2462.84	0.00	0.00	0.00	2462.84
01	Late Fees	11000	50.00	0.00	0.00	150.00	200.00
02	NSF Charges	11000	12.00	0.00	0.00	0.00	12.00
03	Admin. Fees	11000	30.00	10.00	21.71	73.29	135.00
		GRAND TOTAL:	2554.84	10.00	21.71	223.29	2809.84

ACCOUNT NUMBER	ACCOUNT DESCRIPTION	DELINQUENCY AMOUNT
11000	Accounts Receivable	2809.84
	TOTAL	\$2809.84

Brickell 25, A Condominium Association Prepaid Insurance Schedule September 30, 2014

		Pe	riod	2014-2015				
GL	Description of Policy	From	То	Premium	Refund	CPA Adj Expensed	Prepaid Bal	Comments
70140	Gen Liab/Philadelphia Indemnity	05/07/14	05/07/15	3,441.91		- 1,376.78	2,065.13	
70145	Property/QBE Insurance Corp	05/07/14	05/07/15	6,773.00		2,709.19	4,063.81	
70155	Finance/Doc&Stamps	05/07/14	05/07/15	1,303.16		521.27	781.89	
70150	Umbrella/American Zurich Ins.	05/07/14	05/07/15	1,620.42		648.17	972.25	
70160	Windstorm/Citizen	05/07/14	05/07/15	39,228.00		15,691.20	23,536.80	
70180	D&O/Travelers Cas&Surety Co.	05/07/14	05/07/15	732.40		292.96	439.44	
70190	Fidelity/Travelers	05/07/14	05/07/15	526.76		210.72	316.04	
70195	Glass/USPlate Glass Insurance Co	05/07/14	05/07/15	1,893.00		757.21	1,135.79	
70165	Flood	04/21/14	04/21/15	23,035.00		10,720.50	12,314.50	
70170	Worker's Comp/CNA Insurance	01/01/14	01/01/15	2,057.00		1,538.51	518.49	
	Total			80,610.65		- 34,466.51	46,144.14	
	Expense For the Month					Remaining	Prepaid	
	Description	Days	Per Day	Total		Days	Months	Comments
70140	Gen Liab/Philadelphia Indemnity	30	9.43	282.90		219	7.30	
70145	Property/QBE Insurance Corp	30	18.56	556.68		219	7.30	
70155	Finance/Doc&Stamps	30	3.57	107.11		219	7.30	
70150	Umbrella/American Zurich Ins.	30	4.44	133.19		219	7.30	
70160	Windstorm/Citizen	30	107.47	3,224.22		219	7.30	
70180	D&O/Travelers Cas&Surety Co.	30	2.01	60.20		219	7.30	
70400	Fidelity/Travelers	30	1.44	43.30		219	7.30	
70190		30	5.19	155.59		219	7.30	
70190	Glass/USPlate Glass Insurance Co					202	6.73	
	Glass/USPlate Glass Insurance Co Flood	30	63.11	1,893.29		202	0.70	
70195		30 30	63.11 5.64	1,893.29 169.07		98	3.27	

Insurance Payable									
	Finance	Docs &	Total	Down	Online	Total	Monthly		# of Pymt Insurance
Total Premium Financed	Charge	Stamps	Premium	Payment	Fees	Payable	Payment	Out of	10 ayable EOM
77,250.49	1,059.56	243.60	78,553.65	7,725.05	-	70,828.60	7,082.86	5	35,414.30

Grand Total

Brickell 25, A Condominium Association Prepaid Interest Schedule September 30, 2014

Financed from # of days =	365					
	Perio	bd	Days in	Total	Prepaid	
	From	То	Month	Expensed	Balance	
					80,610.65	
	5/7/2014	5/31/2014	24	5,300.43	75,310.22	
	6/1/2014	6/30/2014	30	6,625.53	68,684.69	
	7/1/2014	7/31/2014	31	6,846.38	61,838.31	
	8/1/2014	8/31/2014	31	6,846.38	54,991.92	
	9/1/2014	9/30/2014	30	6,625.53	48,366.39	
	10/1/2014	10/31/2014	31	6,846.38	41,520.01	
	11/1/2014	11/30/2014	30	6,625.53	34,894.47	
	12/1/2014	12/31/2014	31	6,846.38	28,048.09	
	1/1/2015	1/31/2015	31	6,846.38	21,201.71	
	2/1/2015	2/28/2015	29	6,404.68	14,797.02	
	3/1/2015	3/31/2015	31	6,846.38	7,950.64	
	4/1/2015	4/30/2015	30	6,625.53	1,325.11	
	5/1/2015	5/6/2015	6	1,325.11	0.00	
Total			365			

Brickell 25, Inc., A Condominium Association Prepaid Expenses Schedule September 30, 2014

Description	Expense	Invoice	Posted Date	Amount
Florida Power & Light	Utility Deposit		11/6/2013	\$804.61
Т	otal			\$804.61

RECONCILIATION

Bank #: 02 Reserve-BB&T G/L Acct Bal: 722.42 Bank Balance: 722.42 Statement date: 09/30/14	12500	Reserve-BB&T				
Chk-# Date	Reference	Clr-	date	Uncleared Checks	Uncleared Deposits	
OUTSTANDING ITEMS:						
Total	Dutstanding		-	.00	.00	
	=	Bank Reconciliati	-			
Checkbook Balance Uncleared Checks, Credits Uncleared Deposits, Debits		722.42 0.00 + 0.00	Reconciling Bala Bank Stmt. Bala Difference		722.42 722.42 0.00	



889-12-01-00 40257 0 C 001 29 50 004 BRICKELL 25 INC A CONDOMINIUM ASSOCIATION / RESERVE ACCT C/O M & E ASSOCIATES OF MIAMI INC 13055 SW 42ND ST STE 203 MIAMI FL 33175-3410

Your account statement For 09/30/2014







(800) 226-5228

Planning a major renovation project?

Don't deplete your association's financial resources. Consider a loan from BB&T Association Services, a leader in association lending.

- . Major repairs and improvements for projects such as roofing, painting and concrete restoration
- Emergency Lines of Credit Readily accessible funds to meet short term emergency borrowing needs. .
- Insurance premium financing .
 - 100 percent of annual premium to be repaid in 10 months
 - . 80 percent of annual premium to be repaid in 12 months

For more information call BB&T Association Services at 727-549-1202 or toll free (888) 722-6669. All loans subject to credit approval. BB&T, Member FDIC.

ASSOC SVCS MONEY MKT SAVINGS 1100001785255

Account summary

Your previous balance as of 08/31/2014	\$722.39
Checks	- 0.00
Other withdrawals, debits and service charges	- 0.00
Deposits, credits and interest	+ 0.03
Your new balance as of 09/30/2014	= \$722.42

Interest summary

Interest paid this statement period	\$0.03
2014 interest paid year-to-date	\$0.27
Interest rate	0.05%
Annual percentage yield (APY) earned	0.05%

Deposits, credits and interest

DATE	DESCRIPTION	AMOUNT(\$)
09/30	INTEREST PAYMENT	0.03
Total de	eposits, credits and interest	= \$0.03

Questions, comments or errors?

For general questions/comments or to report errors about your statement or account, please call BB&T Phone24 at 1-800-BANK BBT (1-800-226-5228) 24 hours a day, 7 days a week. BB&T Phone24 Client Service Associates are available to assist you from 6 a.m. until midnight ET. You may also contact your local BB&T financial center. To locate a BB&T financial center in your area, please visit BBT.com.

Electronic fund transfers

In case of errors or questions about your electronic fund transfers, if you think your statement or receipt is wrong or if you need more information about a transfer on the statement or receipt, contact us as soon as possible. You may write to us at the following address:

BB&T Liability Risk Management

P.O. Box 996

Wilson, NC 27894-0996

You may also call BB&T Phone24 at 1-800-BANK BBT or visit your local BB&T financial center. We must hear from you no later than sixty (60) days after we sent you the FIRST statement on which the error or problem appeared. Please provide the following information:

- Your name and account number
- Describe the error or transfer you are unsure about, and explain in detail why you believe this is an error or why you need more information
- The dollar amount of the suspected error

We will investigate your complaint/concern and promptly take corrective action. If we take more than ten (10) business days to complete our investigation, your account will be credited for the amount you think is in error, minus a maximum of \$50 if we have a reasonable basis to believe that an unauthorized electronic fund transfer has occurred. This will provide you with access to your funds during the time it takes us to complete our investigation. You may have no liability for unauthorized Check Card purchases, subject to the terms and conditions in the current BB&T Electronic Fund Transfer Agreement and Disclosures. If you have arranged for direct deposit(s) to your account, please call BB&T Phone24 at 1-800-BANK BBT to verify that a deposit has been made.

If your periodic statement shows transfers that you did not make, tell us at once. If you do not inform us within sixty (60) days after the statement was mailed to you, you may not get back any money you lost after sixty (60) days. This will occur if we can prove that we could have stopped someone from taking the money if you had informed us in time. If a good reason kept you from informing us, we will extend the time periods.

Important information about your Constant Credit Account

Once advances are made from your Constant Credit Account, an INTEREST CHARGE

will automatically be imposed on the account's outstanding "Average daily balance." The **INTEREST CHARGE** is calculated by applying the "Daily periodic rate" to the "Average daily balance" of your account (including current transactions) and multiplying this figure by the number of days in the billing cycle. To get the "Average daily balance," we take the beginning account balance each day, add any new advances or debits, and subtract any payments or credits and the last unpaid **INTEREST CHARGE**. This gives us the daily balance. Then we add all of the daily balances for the billing cycle and divide the total by the number of days in the billing cycle. This gives us the "Average daily balance."

Billing rights summary

In case of errors or questions about your Constant Credit statement

If you think your statement is incorrect, or if you need more information about a Constant Credit transaction on your statement, please call 1-800-BANK BBT or visit your local BB&T financial center. To dispute a payment, please write to us on a separate sheet of paper at the following address:

BankCard Services Division

P.O. Box 200

Wilson, NC 27894-0200

We must hear from you no later than sixty (60) days after we sent you the FIRST statement on which the error or problem appeared. You may telephone us, but doing so will not preserve your rights. In your letter, please provide the following information:

- Your name and account number
- Describe the error or transfer you are unsure about, and explain in detail why you believe this is an error or why you need more information
- The dollar amount of the suspected error

During our investigation process, you are not responsible for paying any amount in question; you are, however, obligated to pay the items on your statement that are not in question. While we investigate your question, we cannot report you as delinquent or take any action to collect the amount in question.

Mail-in deposits

If you wish to mail a deposit, please send a deposit ticket and check to your local BB&T financial center. Visit BBT.com to locate the BB&T financial center closest to you. <u>Please do not send cash.</u>

Change of address

If you need to change your address, please visit your local BB&T financial center or call BB&T Phone24 at 1-800-BANK BBT (1-800-226-5228).

How to Reconcile Your Account		Outstan	ding Checks an	d Other Debits (Sec	tion A)
		Date/Check #	Amount	Date/Check #	Amount
1. List the new balance of your account from your latest statement here:					
 Record any outstanding debits (checks, check card purchases, ATM withdrawals, electronic transactions, etc.) in section A. Record the transaction date, the check number or type of debit and the debit amount. Add up all of the debits, and enter the sum here: 					
 Subtract the amount in line 2 above from the amount in line 1 above and enter the total here: 					
 Record any outstanding credits in section B. Record the transaction date, credit type and the credit amount. Add up all of the credits and enter the sum here: 		Outstand	ing Doposits a	nd Other Credits (Se	oction B)
		Date/Type	Amount	Date/Type	Amount
5. Add the amount in line 4 to the amount in line 3 to find your balance. Enter the sum here. This amount should match the balance		Dutertype	Panount		Anount
in your register.					
For more information, please contact your local BB&T relationship man BBT.com, or contact BB&T Phone24 at 1-800-BANK BBT (1-800-226-52					

Member FDIC

Brickell 25, Inc., A Condominium Association Accumulated Depreciation GL 14500 September 30, 2014

Description	Expense		Posted Date	Amount
Opening Balance	2013		12/31/13	\$ (17,913.00)
Depreciation	Pool Furniture	1 of 36	01/31/14	\$ (125.98)
Depreciation	Pool Furniture	2 of 36	02/28/14	\$ (125.98)
Depreciation	Pool Furniture	3 of 36	03/31/14	\$ (125.98)
Depreciation	Pool Furniture	3 of 36	04/30/14	\$ (125.98)
Depreciation	Pool Furniture	4 of 36	05/31/14	\$ (125.98)
Depreciation	Pool Furniture	5 of 36	06/30/14	\$ (125.98)
Depreciation	Pool Furniture	6 of 36	07/31/14	\$ (125.98)
Depreciation	Pool Furniture	7 of 36	08/31/14	\$ (125.98)
Depreciation	Pool Furniture	8 of 36	09/30/14	\$ (125.98)

Total

\$ (19,046.82)

Capital Improvement					
Description	Expense	Posted Date		Amount	
Opening Balance	2013	12/31/13	\$	17,913.00	
Pool Furniture	New Purchase 1/2014	01/31/14	\$	4,577.28	

Total	\$ 22,490.28

A/P OPEN ITEM DETAIL

Starting vendor: "First" Cut off date: 09/30/14	Ending vendor: "I	_ast"				
Vendor	Vchr #	Invoice	Reference	Date	Amount	

Grand total:

0.00

Brickell 25, Inc., A Condominium Association Accrued Expenses Payables August 31, 2014

	Expense	Posted Date	Amount
Lawn Service	July Service	7/31/2014	\$150.00
Lawn Service	August Service	8/31/2014	\$150.00
Lawn Service	September Service	9/30/2014	\$150.00
M&E Associates	Backcharges	9/30/2014	\$55.00

Total	\$505.00

PREPAYS AS OF Sept. 30, 2014 Account Number Sequence

* - Previous Owner or Renter

NAME ADDRESS	LOT NUMBEF	ACCOUNT R NUMBER	PREPAID AMOUNT
CURRENT OWNERS			
YVETH MORO	301	301	412.70
Yolanda Yarur	303	303	373.22
ALEJANDRO OSORIO	401	401	0.86
Anthony Hart	501	501	2,133.07
Jose Milton	503	503	1,115.89
James & Vera Thomas	504	504	1,289.04
Tony & Patsy Kelly	602	602	2,095.96
George & Yveth Moro	603	603	530.00
MARCELO & MIRIAM SALLES	704	704	551.99
Matthew Hodes	803	803	199.94
ARGYLE FINANCE LTD	1003	1003	25.00
TOTAL HOMES:	11	TOTAL PREPAYS	8,727.67
	-	TOTAL DISTR: PP	8,727.67